



Image for demonstration purposes



Generating Set PROFESSIONAL - Diesel

GE.AI.275/250.PRO+011

1500 rpm - Threephase - 50Hz - 400V Multifunction panel without switching on board



Standard equipment

Canopy Soundproofing

Removable soundproof canopy Painting canopy (ral) in galvanized sheet steel Soundproofing with class 1 polyester material Handles with key lock and automatic closing Inspection doors for controls and maintenance Inspection doors with hermetic gasket

Exhaust

Exhaust rain cap Insulated exhaust pipes Internal residential muffler

Fuel Supply

Single wall daily tank with bunded base Automatic shutdown system for low fuel level Fuel gauge

Handling

N.4 lifting hooks integrated into the bearing structure Loadable side by side for truck transportation

Base Frame

Anti-vibrating mounting pads Anti pollution bunded base

Engine

High coolant temperature and low oil pressure shutdown

Oil pressure and coolant temperature gauge (only with qpe or +14 variant)

Engine liquids (oil and antifreeze) Tropicalized radiator Rotating parts protection Electronic speed governor

Alternator

Avr automatic voltage regulator Impregnation for marine environment lp23

Panel & connection

Emergency stop button Tamperproof panel ip55 Cable output from the bottom lp44 wiring Start-up battery (pre-charged) Grounding point

Documentation

Ce conformity declaration User and maintenance manual Wirings diagrams

Normatives

All generating sets are compliant to CE marking 2014/30/UE electromagnetic compatibility 2000/14/CE noise emission for outdoor use Factory-designed systems built according to ISO 9001:2015 Cei en 60204-1:2018 - electrical equipment of machines















Primary data

General Information Speed	RPM	1500
Frequency	Hz	50
PRP	KVA	250
Prp - prime power	KW	200,0
Ltp - standby power	KVA	275
Ltp - standby power	KW	220,0
Standard voltage		400/230
Current	A	361,27
Voltage for current calculation		400
Cosfi	0,8	0,8
alla.		
General electrical protection		
Circuit-breaker rated current	Α	400
Туре		Magnetothermal switch on panel board
Circuit-breaker poles	N	4P
Noise level +/- 3dB(A)		
LWA	dB(A)	96
Sound pressure level @ 7 mt	dB(A)	71
Sound pressure level @ 1 mt	dB(A)	80
*		
Fuel Consumption		
Туре		Diesel
Standard fuel tank capacity	lt	250
Autonomy @ 75% load	h	7
Fuel consumption at 100% load	lt/h	51,5
Fuel consumption at 75% load	lt/h	38,8
Fuel consumption at 50% load	lt/h	24,9
General data		
Rated capacity	Ah	2x180
Auxiliary voltage	V	24
Exhaust diameter	mm	100
Weight and Dimensions		
Dimensions (I x w x h)	cm	343x122x208

Kg (+/-3%)

2282

Weight with liquids (excluding optionals and fuel)





Engine

Factory		FPT
Model		N67 TE8W
Emissions stage		Stage 0
Speed governor		Electronic
Radiator	°C	50
Cooling	Tipo	liquid (water + 50% Paraflu11)
Active net power	Kwm	216
Nominal net power	CV	293,5
Cycle	Tipo	4 strokes
Injection	Tipo	Direct
Aspiration	Tipo	Turbo
Numbers of cylinders	N	6
Cylinders arrangement		L
Bore	mm	104
Stroke	mm	132
Total displacement	lt	6,725
Engine oil features		15W40-API CI-4/CH-4 ACEA E5-E7
Total oil capacity	lt	32
Total coolant capacity	lt	25

Alternator

$\ensuremath{^{*}}$ May vary based on stock availability. However, a primary brand will be used.

Factory		Stamford
Model		UCDI274K
Single-phase range	KVA	250
Voltage regulator (voltage accuracy)	+/- %	1
Poles	N°	4
Phases	N°	3+N
Standard windings connection		Star Series
Stator/rotor impregnation		H (Outdoor Temp 40°C)
Efficiency	%	92,7
Engine coupling		Elastic disk
Short circuit current		>= 300% (3ln)
Protection degree	IP	23
Cooling system		Self ventilating
Maxium overspeed	rpm	2250
Waveform distortion	%	<5
Exciter		Diode bridge

Standard operating environmental conditions


Ambient temperature	°C	25
Relative humidity	%	30
Max altitude	mt	1000





Control Systems on board QLE-A-SC-3F-4P-400-O3





operating scheme - schema di funzionamento

QLE Multifunction panel without switching on board

The QLE command and control panel offers outstanding protection, monitoring and control for small and middle size generator sets. Elcos's control module MC2 offers advanced features to meet the most demanding on-site application. Elcos's control module MC2 is designed for offer an easy user interface. Variant with transfer switch on board. Switching made with a pair of contacts electrically and mechanically interlocked. The output line is protected by a breaker which protects from overload, short circuit.

Mechanical features

Protection degree	IP	55

Battery charger

Model		ELCOS - CB1
Maximum output current	Α	2,5
Output dc voltage (selectable)	Vdc	12-24
Input ac voltage (selectable)	Vac	220-260
Frequency	Hz	50-60

Remotable functions in terminal box

Gs start
Genset contactor close/open command
Common alarm - volt free output
Gs test without load

Gs lock
Mains contactor close/open command
Common alarm - dc output





₩ GE.AI.275/250.ST.PRO+011

Control Module



Brand	ELCOS
Model	MC2
Operating mode	AMF - MRS

Specifics

Applications

Emergency to the mains Stand-alone

ENGINE MEASURES

Fuel tank level % Total run time Battery voltage Battery charging voltage Start-ups counter Engine speed

ALTERNATOR MEASURES

Generator voltage I1, I2, I3 Generator voltage l1-n, l2-n, l3-n Generator frequency

MAINS MEASURES

Mains voltage I1, I2, I3 Mains voltage I1-n, I2-n, I3-n Mains frequency

COMMUNICATION PORTS

Configurable via pc using usb port

EQUIPMENT

Microprocessor logic Back-lit display Programmable by pc software 10 event log Icons management Stop button Start button Aut mode button Reset alarm button

PRE-ALARMS/ ALARMS

Common alarm Fuel reserve (pre-alarm) Low fuel level (alarm) Charge alternator failed (dinamo) Low oil pressure (alarm) High coolant temperature (alarm) Battery undervoltage Gs failure to start Gs failure to stop Genset overvoltage Genset undervoltage Genset high frequency Genset low frequency Maintenance request Emergency button pressed Genset negative phase sequence

VISUALIZATIONS ON CONTROL

MODULE/DISPLAY

Pre-alarms Alarms Engine measures Alternator measures Mains measures Operating mode Genset status Mains status Mains contactor status Genset contactor status

CONTROL MODULE FUNCTIONS

Automatic start and stop when the mains fails (7) Remote start and stop Manual start and stop Emergency stop button on panel board Remote emergency stop Remote lock



OPTIONAL

Fuel Supply

LIE LE	di

O.G-ACO-AT-CI-02 External tank connections for supply only from external tank (g without tank) GE 130/700



O.G-ACO-BT-P3700-1000 600 Lt Oversized Fuel Tank on board for BF/PRO (180/250 kVA) (Increased weight and size)



O.G-ACO-BT-P3700-600 1000 Lt Oversized Fuel Tank on board for BF/PRO (180/250 kVA), (Increased weight and size)



O.G-ACO-ST-BG-ES2 "Easy" automatic fuel refilling system on board, controlled by QST2 for QLE panel





O.G-BAT-BAE-03 Maintenance free high efficiency starter batteries (130/250 kVA)



O.G-BAT-STB-02 Battery isolator lockable(130/700 kVA)

Electrical on board



O.Q-QLE-K-DIF-M2 Adjustable differential protection only for MC2 controller for Gen Sets 50/250 kVA



O.Q-QLE-QBM-COM-AMF25 Additional price for QBM COMAP AMF25 panel replacing the standard QLE-A.



O.Q-QLE-QBM-DSE-7320 Additional price for QBM DSE7320 panel replacing the standard QLE-A.



O.Q-QLE-QPE-MC4 Additional price for QPE-C panel with MC4 replacing the standard QLE-A.

Carrie Engine



O.G-MOT-K-40C-03 Engine liquids suitable for -40°C ambient temperature for Gen Sets 130/250 kVA



O.G-MOT-PO-02 Oil change pump for Gen Sets 130/700 kVA



O.G-MOT-SC-AC-EL-01 Engine pre-heater 230V with thermostat on board for Gen Sets 10/100 kVA + 130/250 PRO version



O.G-MOT-SC-AC-EL-03 Super hot engine heater 230V with thermostat on board for Gen Sets 130/250 kVA







1				
₩ Gl	E.AI.275	/250.ST	.PRO+0	11

	O.G-MOV-GC-S2700	Lifting hook (150/250 kVA) PRO Version
ATS Panels		
	QLTS.250A	Wall-mounted ATS switching panel 250A 4P (275 kVA 400V - 160 kVA 230V) Dim. 80 x 28 x 60 cm - 40 kg.

Test

MS.CP-LT-02 FAT - Factory Acceptance Test for single Gen Set from 130 to 400 kVA according to our standard procedures in Elcos factory (max 2 hours - max 4 people - max 1 hour of operation)



MS.CP-SP-02

FAT - Factory Acceptance Test for single custom Gen Set from 130 to 400 kVA max 4 operating hours or parallel system up to 4 units for 1 operating hour, in Elcos factory (max 4 hours - max 4 people)



MS.CP-ST-02

FAT - Factory Acceptance Test for single Gen Set from 130 to 400 kVA according to our standard procedures in Elcos factory (max 4 hours - max 4 people - max 2 hour of operation)

PRP

Engines of this rating provide unlimited hours of usage in a variable load application. The average load factor should not exceed 70% of the engine's prime power rating with a maximum number of 500 operational hours at 100% prime power rating. An overload capability of 10% is available, however, is limited to a period of 1 in every 12 hours

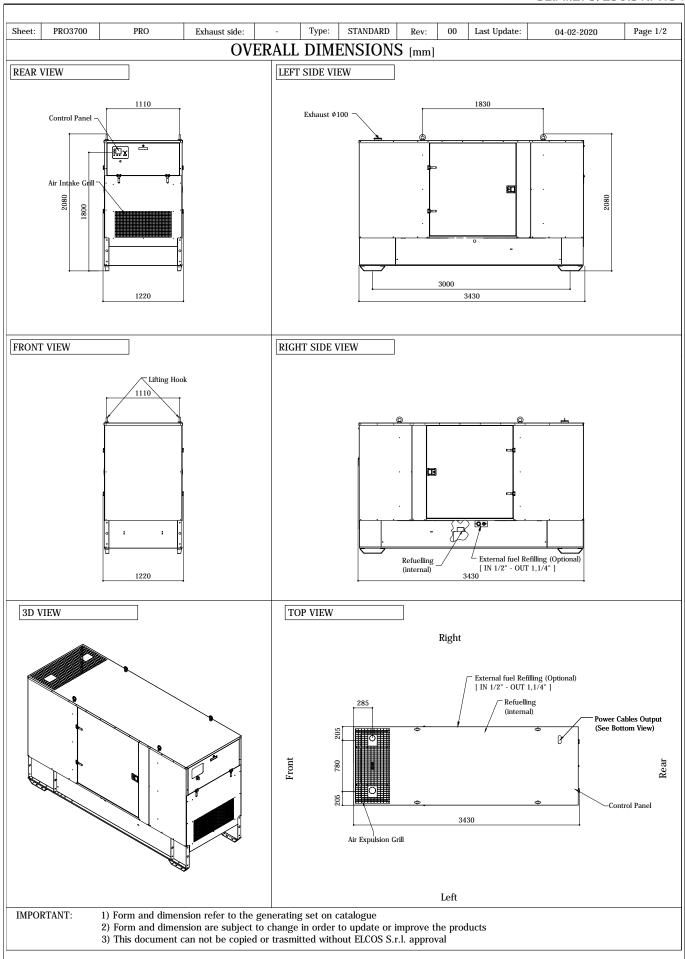
LTP

Limited-time running power is defined as the maximum power available, under the agreed operating conditions, for which the generating set is capable of delivering for up to 500h of operation per year with the maintenance intervals. The overload is not allowed.

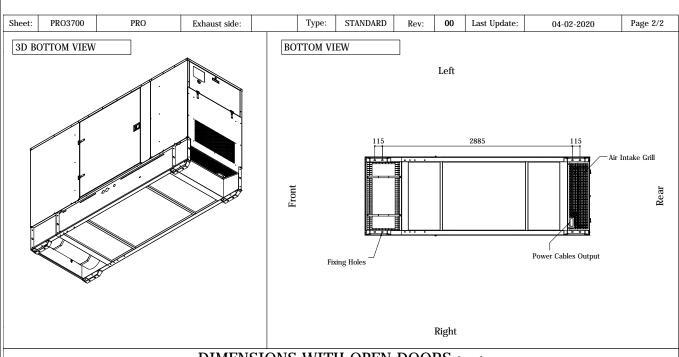




₩ GE.AI.275/250.ST.PRO+011

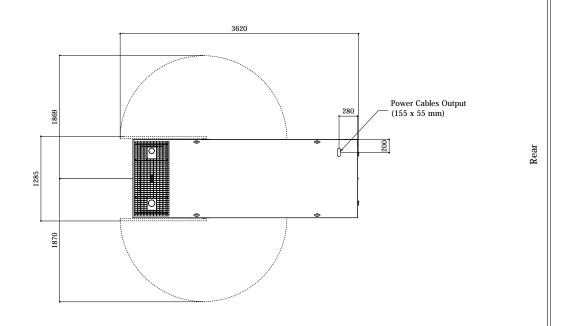






DIMENSIONS WITH OPEN DOORS [mm]

Right



Note: With Lifting-Off Door Solution consider only canopy dimensions.
(Models with "Control Panel" behind rear door will mount a special cover to protect it)

VENTILATION OF THE ROOM

The windows area in the generating set room needs to be (recommended):

Aspiration: 0.90 m2 Expulsion: 0.60 m2

ATTENTION: for a correct ventilation the expulsion air and the exaust gas needs to be conveyed in the open-air

IMPORTANT: 1)

- 1) Form and dimension refer to the generating set on catalogue
- 2) Form and dimension are subject to change in order to update or improve the products
- 3) This document can not be copied or trasmitted without ELCOS S.r.l. approval